



# Our experience – your success:

PALUX is the leading manufacturer of high-quality kitchen equipment for all areas of hospitality and catering.

Don't miss out on our experience!

PALUX – everything from one source!

# PALUX dishwashing machines

The difference lies in the detail



#### The product range:

PALUX dishwashing machines are available as built-in, push-through or corner models in many heavy-duty versions and to meet every requirement.


- Type GL glass-washing machines
- Series GSC 400 dishwashing machines (under table model)
- Dishwashing machines of the series GSL 500, GSC 600 and GSC 700 (hooded models) with their respective inlet and draining tables.

#### The plus points:

- One control panel for all PALUX dishwashing machines with easyto-understand pictographs, make working in the scullery very easy,
- maximum operating convenience provided by interactive control nanel:
  - Change of colour according to operating status (GL, GSC 400, GSC 600 and GSC 700),
  - Display of selected washing programs, boiler and tank temperature interrogation
  - Additional interrogations and settings via the membrane keyboard,
- very robust construction: housing and washing system complete in CNS for heavy duty,

- deep-drawn tank interior and removable washing system for simple cleaning,
- large inner washing compartment with high dish module,
- optimum filtering of suds and economical water and energy consumption,
- washing time can be extended in order to guarantee that hygienic clear-rinsing temperatures are reached,
- practical draining program for a clean tank compartment,
- extensive program of accessories, matching inlet and drain tables for perfectly balanced dishwashing organisation.







### PALUX GL glass-washing machines

### Clarity without compromise

The PALUX glass-washing machines of the GL series can easily be incorporated as required, in any bar or counter area. They are suitable for all shapes of glass and operate extremely hygienically and economically.

#### Plus points of the PALUX GL glass-washing machines:

- Rapid output with up to 48 baskets per hour,
- automatic operation with 2 washing programs: 75 and 120 seconds,
- **above-average module height of 325 mm** also ideal for taller glasses (basket size 400 x 400 mm),
- very convenient to operate as a result of visual display of operating status,
- dosage quantity for cleaning and rinsing agents adjustable at the display,
- rinsing agent and cleaning agent metering device, washing suds pump and pressure-increasing pump fitted as standard,
- **automatic washing time extension** in order to guarantee that hygienic clear rinse temperatures are reached.
- **practical emptying program** for a clean inner tank compartment,
- **double wall all-round,** therefore extremely low noise level and low heat loss,
- seamlessly deep-drawn internal tank compartment easy to clean – basket guides incorporated in the internal wall of the tank,



- full coverage washing and rinsing system for best washing results,
- service information displayed on the control panel,
- **multi-phasing:** can be connected to 230 V or 400 V,
- extremely easy to operate and very reliable.





## PALUX GSC 400 dishwashing machines

Powerful and compact

PALUX series GSC 400 dishwashing machines are compact, powerful machines, which have universal application — even as a special glass washing machine — and are easy to integrate. They are available as a freestanding unit or one that can be built-in, as a washing centre with a basin and as an upright model on an enclosed bottom cabinet for a convenient operating height.

#### Plus points at a glance:

- 3 washing programs of 60, 120 and 240 seconds,
- large internal washing compartment: high module, sufficient for GN 1/1 plates and trays (basket size 500 x 500 mm),
- low-noise, energy-saving washing operation as a result of doublewall housing design and insulated boiler.
- water level indicator in the washing tank with automatic topping up,
- optimum filtering of washing suds by dual strainer system with area and pump strainer for low water and washing agent consumption,
- easy to clean because of seamlessly deep drawn internal tank compartment with large radii,



- all models also available in 230 V version,
- extremely easy to use and very reliable.







# PALUX GSL 500 dishwashing machines

For smaller catering





The PALUX series GSL 500 dishwashing machines, in push-through or corner version, are particularly recommended as starter models for smaller to medium-sized catering establishments.


The GSL 500 is available as a basic model or with automatic detergent metering.

- **2 washing programs** of 75 and 150 seconds.
- basket size 500 x 500 mm,
- deep-drawn internal tank compartment with large radii and removable washing system for easy cleaning,
- housing and washing system complete in chromium nickel steel,

- PALUX control concept with many useful details (without visually displayed control),
- ideal for large plates and trays: dish module height 440 mm,
- outstanding washing result, extremely simple to operate and very reliable.







### PALUX GSC 600 dishwashing machines



The PALUX series GSC 600 dishwashing systems form the basis of an economically sensible washing organisation with best washing results.

The PALUX series GSC 600 dishwashing machines with an hourly output of 1080 plates or 1200 cups is particularly recommended for medium and large catering organisations.

- 3 basic programs of 60, 120, 240 seconds and a long program for stubborn dirt,
- basket size 500 x 500 mm,
- rotating washing and rinsing system, robust, rotating wash arms made from CNS, no areas missed,
- dual surface strainer system with area and pump strainer for optimum filtering of the washing suds and low water and cleaning agent consumption,
- water level indicator in the washing tank, with automatic topping up if water is lost,
- automatic hood: because the hood opens automatically directly after the end of the program, the basket can be removed immediately (option).





### PALUX GSC 700 dishwashing machines



#### The GSC 700 is a washing powerhouse.

Anywhere where output and a higher standard are prerequisites and where a superior class of equipment is in demand, the GSC 700, as a pushthrough or corner model, comes into its own. With an hourly rate of 1200 plates or 1500 cups, it is ideal for the larger catering organisations.

- 3 basic programs of 60, 120 and 240 seconds and a long program for stubborn dirt ensure best washing results,
- the large standard basket of 560 x 560 mm provides plenty of space

for small and large plates and GN 1/1 trays,

- the robust dual wash arm ensures double washing power, short washing times and best washing results,
- the dual area strainer system for large particles, for dual filtering of the washing suds and low water and cleaning agent consumption,
- the dual pumping system ensures that the washing suds are circulated twice,

- **optimum handling** from precisely balanced, feather-light hood,
- water level indicator in the washing tank with automatic topping up,
- deep-drawn internal tank compartment with large radii and removable washing system facilitate cleaning and ensure hygiene,
- inlet and drain tables in hygienefriendly version in 2 mm CNS.







### The dishwasher programme

### the right size for every need

### Advice, support and service from one source


PALUX dishwashing machines make a big contribution towards the efficiency of your operation. And of course, we also look after the rest - reliably, competently and comprehensively.

- PALUX special cleaning agents and clear rinsing agents for dishwashing machines have been tried and tested in practice for many years,
- PALUX water-treatment systems for glass and dishwashing machines:

professional water analyses guarantee that you use the best water treatment system. This protects the machines, saves cash and produces brilliant results and

because of our extensive network of service outlets, a PALUX representative is always close to hand.

> We ensure that the chemistry is right for you!



Diving the Literature		CT -	GGG 400	CCT FOO	GGG (00	GGG <b>5</b> 00
PALUX dishwashing machines Washing values		GL	GSC 400	GSL 500	GSC 600	GSC 700
Order number		849979	849987 849995* 850454** 850462***	870188**	850497 850659** 920509*** 920517****	852260 852295**
Theoret. washing output	baskets/h	48	60	48	60	60
Washing programs		2	3	2	4	4
Program duration	seconds	75 / 120	60 / 120 / 240	75 / 150	— 60 / 120 / 240 / lo	nger program —
Pump circulation rate	litres/min	220	450	370	450	2 x 450
Tank/boiler contents	litres	7 / 6.5	24 / 7	21 / 10.3	24 / 7	60 / 12
Water consumption/washing pha	se litres	2.9	2.5 – 5	2.9	2.5 - 5.0	3 - 5.0
Dimensions LxBxH	mm	460 x 541 x 770	600 x 600 x 820/850	635 x 742 x 1480	620 x 703 x 1425	705 x 795 x 1540
Height with hood open	mm	_	_	1960	1892	1960
Dish module height	mm	325	320	440	410	425
Total connected value	kW	3.6 / 9.1	3.45 / 8.3	6.6	11.55	16.2
Voltage	Volts	230 V 1N 50 Hz / 400 V 3N 50 Hz	230 V 1N 50 Hz / 400 V 3N 50 Hz	400 V 3N 50 Hz	400 V 3N 50 Hz	400 V 3N 50 Hz
Pumping capacity	kW	0.45	0.9	0.40	0.9	2 x 0.9
Tank heater	kW	0.3	0.85	2.5	1.6	4
Boiler heater	kW	2.8 / 8.3	2.5 / 6.5	6.15	9	14.4
Water supply		R 3/4" Pressure hose	R 3/4" Pressure hose	R 3/4" Pressure hose	R 3/4" Pressure hose	R 3/4" Pressure hose
Internal water drain	Ø mm	24	40	20	40	40
Dynamic water pressure	bar	0.5 - 6	3 – 4	3 – 6	3 – 4	3 – 4
Water flow temperature	°C	max. 60	max. 60	max. 60	max. 60	max. 60
Accessories		1 flat basket 1 glass basket	1 glass basket 1 basic basket 3 cutlery baskets	1 glass basket 1 basic basket	1 glass basket 1 basic basket 3 cutlery baskets	1 glass basket 1 basic basket 1 cup insert 1 cutlery insert
Basket size	mm	400 x 400	500 x 500	500 x 500	500 x 500	560 x 560

Washing suds pump\*; Cleaning agent metering\*\*; Cleaning agent metering and washing suds pump\*\*\*; automatic hood\*\*\*\*; automatic hood and cleaning agent metering\*\*\*\*\*

For the best washing result we recommend the following water qualities: Glass-washing machines:  $0-2^\circ$  KH (carbonate hardness) and conductance of max. 150 µs/cm Dishwashing machines:  $0-2^\circ$  KH (carbonate hardness) and conductance of max. 400 µs/cm

Your PALUX partner:

PALUX Aktiengesellschaft Wilhelm-Frank-Straße 36 97980 Bad Mergentheim **GERMANY** 

Phone: +49 (0) 79 31/55-0 +49 (0) 79 31/55-88 600

Internet: www.palux.de E-Mail: info@palux.de

